UCLA Undergraduate Writing Center

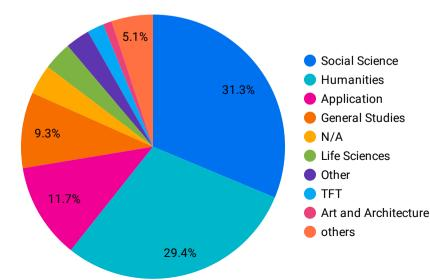
Academic Year 2019-2020 At a Glance

9 Locations

	Location	Total Appointments (includes walk-ins) 🔻
1.	Totals	8,700
2.	A61	4,390
3.	Powell 238	1,188
4.	SSS	1,032
5.	Rieber	1,028
6.	HWC	896
7.	SEL (Fall and Winter Only)	87
8.	Transfer Ctr (Fall and Winter On	67
9.	Hammer Museum (Winter Only)	12
		1-9/9 < >

Courses Helped by Division

We served students from 1,208 courses across the UCLA campus in AY 2019-2020



Scheduled vs Walk-in Appointments Breakdown

8,700 papers were reviewed by our staff in total!

	Location	Scheduled Appts 🔹	Walk-Ins
1.	Totals	5,366	3,334
2.	A61	2,250	2,140
3.	SSS	817	215
4.	HWC	773	123
5.	Rieber	699	329
6.	Powell 238	678	510
7.	SEL (Fall and Winter Only)	83	4
8.	Transfer Ctr (Fall and Winter Only)	54	13
9.	Hammer Museum (Winter Only)	12	0

Breakdown of Different Groups Served

(totals and by location)

International Students Helped by Location

6%

14.7%

13.5%

14.6%

Groups Served	Totals 🔹
1 Multilingual Students	2,052
2 Transfer Students	1,961
3 International Students	1,787

48.2%

1-3/3

A61

🛑 Rieber

SSS

HWC

Powell 238

SEL (Fall and

Hammer

Only)

Winter Only)

Transfer Ctr (Fall)

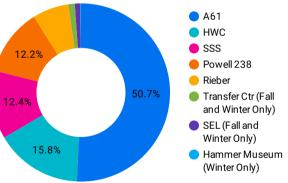
and Winter Only)

Museum (Winter

>

<

Transfer Students Helped by Location

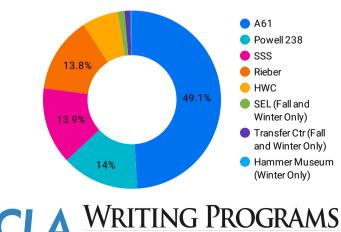


1 - 9 / 9

>

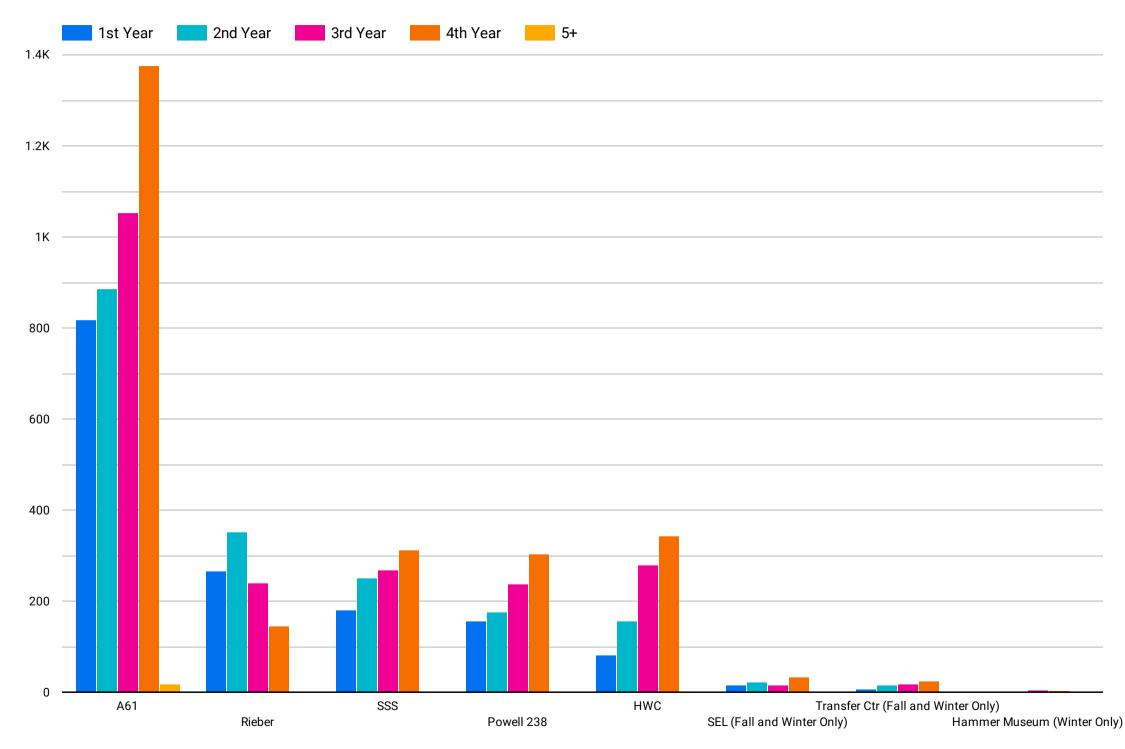
l

Multilingual Students Helped by Location



Student Clients by Year in School

Students at all points of their UCLA careers seek help at the UWC.



UCLA WRITING PROGRAMS